

RECEIVED: May 11, 2022
REVISED: August 25, 2022
ACCEPTED: August 25, 2022
PUBLISHED: September 13, 2022

# Momentum dependent gap in holographic superconductors revisited

# Debabrata Ghorai, $^a$ Yoon-Seok Choun $^{b,c}$ and Sang-Jin Sin $^a$

<sup>a</sup> Department of Physics, Hanyang University, Seoul 04763, South Korea

<sup>b</sup>Department of Physics, POSTECH, Pohang, Gyeongbuk 37673, South Korea

<sup>c</sup> Asia Pacific Center for Theoretical Physics (APCTP), Pohang 790-784, South Korea

E-mail: dghorai123@gmail.com, ychoun@gmail.com, sangjin.sin@gmail.com

ABSTRACT: We reconsider the angular dependence in gap structure of holographic superconductors, which has not been treated carefully so far. For the vector field model, we show that the normalizable ground state is in the p-wave state because s-wave state is not normalizable. On the other hand, in the scalar order model, the ground state is in the s-wave. The angle dependent gap function is explicitly constructed in these models. We also suggest the modified ansatz of the vector order which enables to discuss the order  $p_x \pm ip_y$ gap. We have also analytically investigated the critical temperature and the behavior of the gap near there. Interestingly, for the fixed conformal dimension of the Cooper pair operator, the critical temperature in vector model is higher than that of the scalar model.

KEYWORDS: Holography and Condensed Matter Physics (AdS/CMT), AdS-CFT Correspondence, Gauge-Gravity Correspondence

ArXiv ePrint: 2205.02514

ontents					
<ul> <li>Introduction</li> <li>Momentum dependence of the gap in BCS theory</li> <li>Unified field equations of holographic models</li> </ul>					
				Vector field model with angle dependent gap	6
				4.1 The angular dependent part of the matter field	8
4.2 The critical temperature and field solutions	9				
4.3 Gap structure in vector field model	12				
4.4 Angular dependent waves in scalar field model	13				
Comparing the scalar field vs the vector field models	16				
5.1 The critical temperatures	16				
5.2 Comparing p-wave states in vector and scalar models	17				
6 Discussion					
Abelian-Higgs model with angular dependent scalar field	19				
A.1 The critical temperature	22				
	Momentum dependence of the gap in BCS theory  Unified field equations of holographic models  Vector field model with angle dependent gap  4.1 The angular dependent part of the matter field 4.2 The critical temperature and field solutions 4.3 Gap structure in vector field model 4.4 Angular dependent waves in scalar field model  Comparing the scalar field vs the vector field models 5.1 The critical temperatures 5.2 Comparing p-wave states in vector and scalar models  Discussion  Abelian-Higgs model with angular dependent scalar field				

#### 1 Introduction

The gauge/gravity duality [1-4] has been applied to strongly correlated systems as an efficient tool to handle the strong coupling. In the context of this duality, a theory of superconductivity was set up [5] using the spontaneous symmetry breaking of the U(1)symmetry of an Abelian Higgs model coupled to AdS the gravity [6, 7], after which huge number of investigations on s-wave holographic superconductors [12–22] has been reported in past decade. Although the original model [5] allowed to estimate the gap and the critical temperature of conductivity of isotropic system, typical high  $T_c$  superconductors show the momentum dependent gap structure  $\Delta_k$  [8, 9, 11] which has been considered as one of the most important finger prints of high  $T_c$  superconductors. To address p-wave superconductors, Gubser [23] first introduced the non-Abelian gauge field for holographic superconductor model, which is followed by many investigations on p-wave [24–35] or d-wave [36-42] holographic superconductors using abelian vector and tensor fields. However, to our surprise, none of the investigations addressed the momentum  $\vec{k}$  dependence of the superconducting gap, because in all the previous works, non-vanishing components of vector  $A_{\nu}$  or tensors  $B_{\mu\nu}$  were assumed to be isotropic. Although the angle dependence of the gap was introduced in a notably exceptional paper [36], the angle dependence in that work was

introduced by considering the 'fermion spectrum' explicitly rather than through the gap equation, that is, the equation of motion of the complex scalar function. For more review, see [43–45].

In this paper, we study the momentum dependence of the gap function in holographic set-up. We consider angle dependent fields in two holographic models, namely, scalar field model and vector field model. We first consider the vector field model in order to see whether the role of the spin-1 field model is essential. We have explicitly shown that the normalized ground state of the vector model is provided only by the p-wave state and the s-wave state is not normalizable. Similarly in the scalar field model, we have shown that the ground state of s-wave superconductors is from s-wave, while the p-wave and d-wave states give excited states. We will also show that the traditional formalism of holographic p-wave superconductor is rather twisted in the gap structure so that one can not introduce the order parameter of  $p_x \pm i p_y$  type. We will show how to fix this problem.

Our investigation is done by constructing the angle dependent gap function in momentum space. For the vector field model, we will be able to construct the gap functions analytically by imposing the vortex free condition. For the scalar field model case, we can find general l-wave type superconductors as excited states. In general, the gap equation in holography is non-linearly coupled with that of the photon field in the AdS, which is not solvable by usual separation of variable, which is useful in linear equations. To overcome this difficulty, we consider the system near the critical temperature  $(T_c)$  and expand the field and equation of motion by the small parameter  $1 - T/T_c$  and consider the system of equations order by order.

We have also investigated  $T_c$  itself in the probe limit of the gravity field for each models. We have used matrix-eigenvalue algorithm with the Pincherle's Theorem to calculate the  $T_c$  values for scalar field model. For vector field model, we have used Sturm-Liouville eigenvalue method. Interestingly, we have observed that the critical temperature for vector field model is higher than the critical temperature of scalar field model for any fixed value of the dimension of the Cooper pair operator. We considered the possibility that p-wave condensation can be discussed in scalar field model context provided s-wave condensation is forbidden under a special constraint due to e.g. the lattice symmetry. We compared the gap functions for p-wave states coming from scalar model and that from the vector model.

This paper is organized as follows. We have started our discussion on different holographic set up for s, p, d-wave superconductors of the BCS theory in section 2. In section 3, we studied field equations of various holographic models and described their equation of motion in the unified fashion. In section 4, we have studied the vector field model with angular dependence and show that the normalizable solution is available only from the p-wave solution. We also show how to introduce the  $p_x \pm i p_y$  type of gap of p-wave superconductivity in holographic set up. In section 5, we compare the critical temperature for ground state of scalar field model and vector field model. We then compare the excited p-wave state from scalar field model with p-wave state in the vector field model. We summarize our findings in section 6.

# 2 Momentum dependence of the gap in BCS theory

To understand the origin of the momentum dependence gap structure in p and d-wave superconductors, we start with a basic discussion on the BCS gap structure. For arbitrary pairing interaction, the BCS gap equation can be written as [46]

$$\Delta_k = -\frac{1}{2} \sum_{k'} \frac{V_{kk'} \Delta_{k'}}{\sqrt{\xi_{k'}^2 + |\Delta_{k'}|^2}} \tanh\left(\frac{\sqrt{\xi_{k'}^2 + |\Delta_{k'}|^2}}{2k_B T}\right)$$
(2.1)

where  $\xi_k$  is energy spectrum. The potential in k-space can be expressed as

$$V_{kk'} = \sum_{l=0}^{\infty} \frac{2l+1}{2} V_l(k,k') P_l(\hat{k}.\hat{k'}); \quad V_l(k,k') = \frac{4\pi}{\sqrt{kk'}} \int J_{l+\frac{1}{2}}(k'r) V(r) J_{l+\frac{1}{2}}(kr) r dr, \quad (2.2)$$

where l is angular quantum number and V(r),  $P_l$ ,  $J_l$  are the interaction potential, Legendre polynomials and Bessel function respectively. The different value of l describes the different orbital symmetry which determines the different type superconductors, namely, s-wave(l = 0), p-wave(l = 1), d-wave(l = 2) superconductor. Recently f-wave(l = 3) and g-wave(l = 4) superconductors also has been reported in [47, 48] and [49] respectively. For non-zero value of l, they lead to the momentum dependent BCS gap function. For different orbital symmetry, the angle dependent gap structures are known in literature. The cuprate exhibits  $d_{x^2-y^2}$ -wave superconductivity. The superconducting order parameter of  $d_{x^2-y^2}$ -wave superconductivity is [50]

$$\Delta_k = \Delta(T)(\cos k_x - \cos k_y) \simeq \Delta(T)\cos(2\theta). \tag{2.3}$$

This gap structure in the holographic set-up will play a very important role to understand the properties of real-world materials since there are many data available: those of angle-resolved photoelectron spectroscopy (ARPES), Raman Spectroscopy, scanning tunnel spectroscopy and neutron magnetic scattering [50].

## 3 Unified field equations of holographic models

We start with a general discussion from and summarizing field equations for various spin fields in a unified form following [44, 45]. We use planar symmetric  $AdS_4$ -Schwarzschild blackhole as the background:

$$ds^{2} = -f(r)dt^{2} + \frac{dr^{2}}{f(r)} + r^{2}(dx^{2} + dy^{2}), \quad f(r) = r^{2}\left(1 - \frac{r_{h}^{2}}{r^{2}}\right)$$
(3.1)

where  $r_h$  is the horizon radius. For s-wave superconductor, we use Abelian-Higgs model with a complex scalar field [5]:

$$\mathcal{L}_s = -\frac{1}{4} F^{\mu\nu} F_{\mu\nu} - (D_{\mu} \psi)^* D^{\mu} \psi - m^2 \psi^* \psi, \tag{3.2}$$

where  $F_{\mu\nu} = \partial_{\mu}A_{\nu} - \partial_{\nu}A_{\mu}$ ,  $D_{\mu}\psi = \partial_{\mu}\psi - iqA_{\mu}\psi$ . From this Lagrangian, the field equations read

$$\partial_{\mu}[\sqrt{-g}F^{\mu\nu}] = 2\sqrt{-g}q^{2}A^{\nu}\psi^{*}\psi + iq\sqrt{-g}[\psi^{*}\partial^{\nu}\psi - \psi\partial^{\nu}\psi^{*}]$$

$$\partial_{\mu}[\sqrt{-g}\partial^{\mu}\psi] = \sqrt{-g}[q^{2}A_{\mu}A^{\mu} + m^{2}]\psi + iq[\sqrt{-g}(\partial^{\mu}\psi)A_{\mu} + \partial_{\mu}(\sqrt{-g}A^{\mu}\psi)]. \tag{3.3}$$

Using the ansatz  $\psi = \psi(r)$  and  $A = A_t(r)$ , the equation motion for s-wave holographic superconductors takes form

$$A_t''(r) + \frac{2}{r}A_t'(r) - \frac{2q^2\psi^*(r)\psi(r)}{f(r)}A_t(r) = 0$$
(3.4)

$$\psi''(r) + \left[\frac{f'(r)}{f(r)} + \frac{2}{r}\right]\psi'(r) + \left[\frac{q^2 A_t^2(r)}{f^2(r)} - \frac{m^2}{f(r)}\right]\psi(r) = 0.$$
 (3.5)

For p-wave superconductors, the holographic p-wave model was first introduced in [23] using a SU(2) Yang-Mills field in  $AdS_4$ -Schwarzschild background with Lagrangian

$$\mathcal{L}_p^{\rm YM} = -\frac{1}{4} F_{\mu\nu}^a F^{a\mu\nu} \tag{3.6}$$

where  $F_{\mu\nu}^a = \partial_{\mu}A_{\nu}^a - \partial_{\nu}A_{\mu}^a + q\epsilon^{abc}A_{\mu}^bA_{\nu}^c$  is the field strength for SU(2) gauge field. The equation of motion yields

$$\frac{1}{\sqrt{-g}}\partial_{\mu}\left[\sqrt{-g}F^{a\mu\nu}\right] + q\epsilon^{abc}A^{b}_{\mu}F^{c\mu\nu} = 0. \tag{3.7}$$

To break the rotation symmetry in the system, the field ansatz is considered as  $A = A_t(r)\sigma^3 dt + \psi_x^{(g)}(r)\sigma^1 dx$  in which the condensed phase breaks U(1) symmetry and SO(2) rotational symmetry in xy-plane. Using this ansatz, the equation motion for non-abelian gauge theory reads

$$A_t''(r) + \frac{2}{r}A_t'(r) - \frac{q^2\psi_x^{(g)*}(r)\psi_x^{(g)}(r)}{r^2f(r)}A_t(r) = 0$$
(3.8)

$$\psi_x^{(g)"}(r) + \frac{f'(r)}{f(r)}\psi_x^{(g)'}(r) + \frac{q^2 A_t^2(r)}{f^2(r)}\psi_x^{(g)}(r) = 0.$$
 (3.9)

Later, an alternative p-wave holographic superconductors model was introduced by a charged vector field. The matter Lagrangian density for this model is

$$\mathcal{L}_{p}^{V} = -\frac{1}{4} F_{\mu\nu} F^{\mu\nu} - \frac{1}{2} \Psi^{\dagger}_{\mu\nu} \Psi^{\mu\nu} - m^{2} \psi^{\dagger}_{\mu} \psi^{\mu}$$
 (3.10)

which gives the following field equations

$$\frac{1}{\sqrt{-g}}\partial_{\mu}[\sqrt{-g}F^{\mu\nu}] + i[\psi_{\mu}^{\dagger}\Psi^{\mu\nu} - \psi_{\mu}(\Psi^{\mu\nu})^{\dagger}] = 0$$
 (3.11)

$$\frac{1}{\sqrt{-g}}\partial_{\mu}[\sqrt{-g}\Psi^{\mu\nu}] - [m^2\psi^{\nu} + iA_{\mu}\Psi^{\mu\nu}] = 0$$
 (3.12)

where  $\Psi_{\mu\nu} = \partial_{\mu}\psi_{\nu} - \partial_{\nu}\psi_{\mu} - iA_{\mu}\psi_{\nu} + iA_{\nu}\psi_{\mu}$ . By taking complex vector field  $\psi_{\mu}dx^{\mu} = \psi_{x}(r)dx^{x}$  along x-direction, we break the rotational symmetry of the vector field. Using this vector field ansatz and gauge field ansatz  $A_{\mu}dx^{\mu} = A_{t}(r)dt$ , the field equations takes form

$$A_t''(r) + \frac{2}{r}A_t'(r) - \frac{2q^2\psi_x^*(r)\psi_x(r)}{r^2f(r)}A_t(r) = 0$$
(3.13)

$$\psi_x''(r) + \frac{f'(r)}{f(r)}\psi_x'(r) + \left[\frac{q^2 A_t^2(r)}{f^2(r)} - \frac{m^2}{f(r)}\right]\psi_x(r) = 0.$$
 (3.14)

If we map  $\psi_x(r) = \frac{\psi_x^{(g)}(r)}{\sqrt{2}}$ , we will recover the field equations for non-abelian model. This two models are equivalent for  $m^2 = 0$ . To construct holographic d-wave model, the vector field model was generalized tensor field model with minimal effective matter Lagrangian density

$$\mathcal{L}_{d}^{T} = -\frac{1}{4} F_{\mu\nu} F^{\mu\nu} - (D_{\mu} B_{\nu\lambda})^{\dagger} D^{\mu} B^{\nu\lambda} - m^{2} B_{\mu\nu}^{\dagger} B^{\mu\nu}$$
 (3.15)

where  $B^{\mu\nu}$  is a charged tensor field. To realized d-wave condensate, they considered the tensor field ansatz  $B_{xx} = -B_{yy} = \psi_{xx}(r)$  which breaks rotational symmetry and flips sign under a  $\frac{\pi}{2}$ -rotation on the xy-plane. Using this tensor field ansatz and the gauge field ansatz  $A = A_t(r)$ , the field equations read

$$A_t''(r) + \frac{2}{r}A_t'(r) - \frac{4q^2\psi_{xx}^*(r)\psi_{xx}(r)}{r^4f(r)}A_t(r) = 0$$
 (3.16)

$$\psi_{xx}''(r) + \left[\frac{f'(r)}{f(r)} - \frac{2}{r}\right]\psi_{xx}'(r) + \left[\frac{q^2 A_t^2(r)}{f^2(r)} - \frac{m^2}{f(r)} - \frac{2f'(r)}{rf(r)}\right]\psi_{xx}(r) = 0.$$
 (3.17)

This model is based on minimal effective action without looking the constraint equations for propagating degrees of freedom. Another holographic d-wave tensor field model was proposed with the correct number of propagating degrees of freedom in [38]. To generalized spin field models with spin s, we consider the field eq. (3.17) for d-wave holographic superconductors model. Using the mapping

$$\psi_s(r) = \psi(r), \quad \psi_s(r) = \frac{\psi_x(r)}{r} \quad \text{and} \quad \psi_s(r) = \frac{\sqrt{2}\psi_{xx}(r)}{r^2}$$
 (3.18)

$$\psi_{xy}''(r) + \left[ \frac{f'(r)}{f(r)} - \frac{2}{r} \right] \psi_{xy}'(r) + \left[ \frac{q^2 A_t^2(r)}{f^2(r)} - \frac{m^2}{f(r)} - \frac{2f'(r)}{rf(r)} + \frac{2}{r^2} \right] \psi_{xy}(r) = 0$$

which is differ from the eq. (3.17) because of the last term. If we take  $\psi_{xy}(r) = \frac{r^2}{\sqrt{2}}\psi(r)$ , we will get exactly same field equations for s-wave holographic model.

The Lagrangian density in this modified model is  $\mathcal{L}_d^H = -\frac{1}{4}F_{\mu\nu}F^{\mu\nu} - |D_\alpha B_{\mu\nu}|^2 + 2|D_\mu B^{\mu\nu}|^2 + |D_\mu B|^2 - [D_\mu B^{\dagger\mu\nu}D_\nu B + h.c.] - iqF_{\mu\nu}B^{\dagger\mu\lambda}B^{\nu}_{\lambda} - m^2(|B_{\mu\nu}|^2 - |B|^2) + 2R_{\mu\nu\rho\lambda}B^{\dagger\mu\rho}B^{\nu\lambda} - \frac{1}{4}R|B|^2$  where  $B \equiv B^{\mu}_{\mu}$ ,  $B_{\mu} \equiv D^{\nu}B_{\nu\mu}$  and  $R_{\mu\nu\rho\lambda}$  is the Riemann tensor of the background spacetime. With the tensor fields ansatz  $B_{xy} = \psi_{xy}(r)$  and gauge field ansatz  $A = A_t(r)$ , the matter field equation reads

the unified form of the spin fields equation for holographic superconductor models with different wave state (s, p, d-wave respectively) takes in the following form [44]

$$A_t''(r) + \frac{2}{r}A_t'(r) - \frac{2q^2\psi_s^*(r)\psi_s(r)}{f(r)}A_t(r) = 0$$
 (3.19)

$$\psi_s''(r) + \left[\frac{f'(r)}{f(r)} + \frac{2}{r}\right]\psi_s'(r) + \left[\frac{q^2 A_t^2(r)}{f^2(r)} - V_s(r)\right]\psi_s(r) = 0$$
 (3.20)

where

$$V_s(r) = \frac{m^2}{f(r)} - s(2-s)\frac{f'(r)}{rf(r)} + \frac{s(s-1)}{r^2}$$
(3.21)

which is called 'effective potential'. From this above unified field equation, we recover the field equations for s, p, d-wave holographic superconductor for the spin values s = 0, 1, 2 respectively. If we calculate the perturbation of Maxwell's field  $A_{\mu} = \delta_{\mu}^{x} A_{x} \exp(-i\omega t)$  for conductivity, we will get the same equation structure for different values of spin. The radial (only) dependent field structure in the unified field equations leads to spherically symmetric ground state of superconductors. Since all holographic superconductor models so far, are governed by the above unified field equations which depends only on r, we can say that the momentum dependent order parameter in holographic set-up is missing in the literature.

To gain a better understanding of high  $T_c$  superconductors through holographic set-up, we need to modify the ansatz of the fields which will help us to distinguish s, p, d-wave superconductors in a generic sense. The generic sense means that the distinguishable properties for s, p, d-wave superconductors depends on the values of angular momentum quantum number instead of spin number s in holographic set-up. The angular momentum number determines the actual orbital symmetry which is responsible for the superconductivity.

Although the choice of the ansatz of the field breaks the rotational symmetry in holographic superconductors models, those models do not have any angular momentum number l which is essential to understand the p-wave or d-wave superconductivity. In [36], the spatial angle  $\theta$  is introduced by the transformation of spin two field and the angle dependence gap is generated using the interaction term between the spin two field with fermions. From the literature of holographic superconductors, it seems that the spin number s of the field in holographic set-up is related to the angular momentum number l of the boundary theory. In order to understand the connection between them, we start with vector field (s=1) model with angular dependent fields.

## 4 Vector field model with angle dependent gap

Here, we assume that there is strong asymmetry in the direction of the c-axis so that we can just consider 2+1 dimensional direction. To introduce the angle dependent gap structure in holographic superconductors, we consider the polar coordinate of 2 + 1-dimensional

<sup>&</sup>lt;sup>2</sup>This terminology is quoted because it is not exactly the same as the actual effective potential term derived from a dynamical equation. For our discussion, we consider it as an effective potential for this coupled equation.

boundary where the system lives. Accordingly we write the AdS<sub>4</sub>-Schwarzschild black hole metric (3.1) in polar coordinate  $(t, r, u, \theta)$  reads

$$ds^{2} = -f(r)dt^{2} + \frac{1}{f(r)}dr^{2} + r^{2}(du^{2} + u^{2}d\theta^{2}); \quad f(r) = r^{2}\left(1 - \frac{r_{h}^{3}}{r^{3}}\right), \tag{4.1}$$

from which the Hawking temperature can be read as

$$T_H = \frac{f'(r_h)}{4\pi} = \frac{3r_h}{4\pi} \,. \tag{4.2}$$

The p-wave holographic superconductors model has been described by the matter Lagrangian density (3.10) which consists of gauge field and vector field. The field equation are given by eq. (3.11) and eq. (3.12). We now modify the complex vector field and gauge field ansatz which reads

$$\psi_{\mu} = \psi_x(r, x, y)dx$$
, and  $A_{\mu} = A_t(r, x, y)dt$ .

We consider field along one direction since we want to break the rotational symmetry of the vector field. The ansatz changes in polar coordinate

$$A_{\mu} = A_t(r, x, y)dt = A_t(r, u, \theta)dt \tag{4.3}$$

$$\psi_{u} = \psi_{x}(r, x, y)dx = \psi_{x}\{\cos\theta du - u\sin\theta d\theta\} = \psi_{u}(r, u, \theta)du + \psi_{\theta}(r, u, \theta)d\theta \tag{4.4}$$

where

$$\psi_u(r, u, \theta) = \cos \theta \psi_x(r, u, \theta) \text{ and } \psi_\theta(r, u, \theta) = -u \sin \theta \psi_x(r, u, \theta).$$
 (4.5)

Using the above relation, we find the relation between  $\psi_u$  and  $\psi_\theta$  which is

$$\psi_{\theta}(r, u, \theta) = -u \tan \theta \psi_{u}(r, u, \theta). \tag{4.6}$$

Using the eq. (3.11) and the above field ansatz, the gauge field equation becomes

$$\partial_r^2 A_t + \frac{2}{r} \partial_r A_t + \frac{1}{r^2 f(r)} \left[ \partial_u^2 A_t + \frac{\partial_u A_t}{u} + \frac{\partial_\theta^2 A_t}{u^2} \right] = \frac{2q^2}{u^2 r^2 f(r)} \left[ u^2 |\psi_u|^2 + |\psi_\theta|^2 \right] A_t \quad (4.7)$$

From eq. (3.12), the matter field equation reads

$$\frac{1}{\sqrt{-g}}\partial_{\mu}[\sqrt{-g}\Psi^{\mu\nu}] - [m^2\psi^{\nu} + iqA_{\mu}\Psi^{\mu\nu}] = 0$$
 (4.8)

Setting  $\nu = u$  and substituting  $\sqrt{-g} = r^2 u$ , we obtain

$$\partial_r^2 \psi_u + \frac{f'(r)}{f(r)} \partial_r \psi_u + \frac{1}{r^2 f(r) u^2} \partial_\theta [\partial_\theta \psi_u - \partial_u \psi_\theta] + \left[ \frac{q^2 A_t^2}{f^2(r)} - \frac{m^2}{f(r)} \right] \psi_u = 0.$$
 (4.9)

Similarly we obtain field equation for  $\psi_{\theta}$  by setting  $\nu = \theta$ ,

$$\partial_r^2 \psi_\theta + \frac{f'(r)}{f(r)} \partial_r \psi_\theta + \frac{u}{r^2 f(r)} \partial_u \left( \frac{\partial_u \psi_\theta - \partial_\theta \psi_u}{u} \right) + \left[ \frac{q^2 A_t^2}{f^2(r)} - \frac{m^2}{f(r)} \right] \psi_\theta = 0 \tag{4.10}$$

# 4.1 The angular dependent part of the matter field

We now impose vortex free condition (perpendicular to the plane) which is

$$\partial_{u}\psi_{\theta}(r, u, \theta) - \partial_{\theta}\psi_{u}(r, u, \theta) = 0. \tag{4.11}$$

Using the relation between  $\psi_u$  and  $\psi_{\theta}$ , the above condition becomes

$$u\partial_u \psi_u(r, u, \theta) + \psi_u(r, u, \theta) + \frac{\partial_\theta \psi_u(r, u, \theta)}{\tan \theta} = 0$$
 (4.12)

Using this condition, we want to solve the  $u, \theta$  dependence part of the matter field. We can write

$$\psi_u(r, u, \theta) = \Psi(r)\mathcal{R}_u(u, \theta) = \Psi(r)U(u)\Theta(\theta). \tag{4.13}$$

From eq. (4.12) and eq. (4.13), we now try to solve the boundary wave state  $\mathcal{R}_u(u,\theta)$  with help of the separation constant  $l_p$ 

$$\frac{1}{\Theta(\theta)} \frac{\partial_{\theta} \Theta(\theta)}{\tan \theta} = -l_p, \qquad ; \quad u \partial_u U(u) + (1 - l_p) U(u) = 0, \qquad (4.14)$$

$$\Rightarrow \Theta(\theta) = (\cos \theta)^{l_p}, \quad ; \qquad \qquad \Rightarrow U(u) = u^{l_p - 1}. \tag{4.15}$$

Therefore the solution reads  $\mathcal{R}_u(u,\theta) = u^{l_p-1}(\cos\theta)^{l_p}$ , where we deleted one multiplicative integration constants absorbing them into  $\Psi$ . Using the relation (4.6) and  $\psi_{\theta}(r,u,\theta) = \Psi(r)\mathcal{R}_{\theta}(u,\theta)$ , we find  $\mathcal{R}_{\theta}(u,\theta) = u^{l_p}(\cos\theta)^{l_p-1}\sin\theta$ . Therefore, we can write

$$\psi_u(r, u, \theta) = \Psi(r)u^{l_p - 1}(\cos \theta)^{l_p}, \quad \psi_\theta(r, u, \theta) = C\Psi(r)u^{l_p}(\cos \theta)^{l_p - 1}\sin \theta.$$
 (4.16)

The separation constant  $l_p$  should be integer: this can be seen from the fact that the matter field should be one valued under the rotation of  $2\pi$  of  $\theta$ , which is the same as the twice of the  $\pi$  rotation under which

$$\cos \theta \to -\cos \theta. \tag{4.17}$$

From this, we can identify  $l_p$  as the angular momentum in this set-up. For  $l_p = 0$ ,

$$\psi_u(r, u, \theta) = \frac{\Psi(r)}{u} \quad \text{and} \quad \psi_\theta(r, u, \theta) = C\Psi(r) \tan \theta$$
(4.18)

which is not normalizable because the normalization condition is

$$\int \psi_x^2(r, x, y) dx dy = \int_0 \int_0 \left[ \psi_u^2(r, u, \theta) + \frac{\psi_\theta^2(r, u, \theta)}{u^2} \right] u du d\theta = \int_0^a \frac{du}{u} |\Phi(r)|^2, \tag{4.19}$$

which is logarithmically divergent. Therefore the vector field model does not give us the normalizable ground state for the s-wave state. For the p-wave of  $l_p = 1$ , the solution is given by

$$\psi_u(r, u, \theta) = \cos \theta \Psi(r), \qquad \psi_\theta(r, u, \theta) = -u \sin \theta \Psi(r), \tag{4.20}$$

which is normalizable solution. Notice that C should be chosen to be -1 to be consistent with eq. (4.5). Therefore the ground state of the vector field model comes from the  $l_p = 1$ , while the s-wave solution of the model is not normalizable. which is first main result of this

paper. Notice also that  $\psi_x(r, u, \theta) = \Psi(r)$  for  $l_p = 1$  but only for this case. That is, the solution  $\psi_x(r, x, y)dx$  is reduced to  $\psi_x(r)dx$  for the ground state. Now if we take the  $\psi_x(r)$  as the order parameter of the p-wave superconductivity as it was suggested in the original model [23], there is no angular dependence in the gap, which is a contradiction. Our analysis in the present setup is telling us that the gap function of the p-wave model is  $\psi_u$ , not the  $\psi_x$ . Notice that  $\psi_x$  can not be the order parameter of p-wave superconductivity because it does not have any angular dependence, and  $\psi_\theta$  can not be the one either, because it shows the vanishing gap at u = 0, which is a coordinate singularity not the real nature.

There is nothing wrong here but what we got is not really what we would expect in the usual tensor analysis. All the oddities come from the assumption that only  $\psi_x \neq 0$  while  $\psi_i = 0, i = y, t, r$  which is very unusual gauge choice from rotation tensor point of view. The better ansatz for the gap structure should be the following one:

$$\psi_x = A(r)\cos\theta, \quad \psi_y = A(r)\sin\theta.$$
 (4.21)

Then by a simple calculation, we can get the identification  $A = \Psi(r)$  where  $\Psi(r)$  is the function we met before. Here we can regards any of  $A_i$  as the order parameter. Then, the order parameter for the gap structure  $p_x + ip_y$  can be naturally introduced as

$$\psi_x + i\psi_y = \Phi(r)e^{i\theta},\tag{4.22}$$

which has not been possible so far. This is simple but one of the main points of this paper.

# 4.2 The critical temperature and field solutions

We now proceed to solve the radial part of the matter field. Using the vortex free condition, eqs. (4.9), (4.10) can be written as

$$\partial_r^2 \psi_u(r, u, \theta) + \frac{f'(r)}{f(r)} \partial_r \psi_u(r, u, \theta) + \left[ \frac{q^2 A_t^2}{f^2(r)} - \frac{m^2}{f(r)} \right] \psi_u(r, u, \theta) = 0$$
 (4.23)

$$\partial_r^2 \psi_\theta(r, u, \theta) + \frac{f'(r)}{f(r)} \partial_r \psi_\theta(r, u, \theta) + \left[ \frac{q^2 A_t^2}{f^2(r)} - \frac{m^2}{f(r)} \right] \psi_\theta(r, u, \theta) = 0$$
 (4.24)

Substitute eq. (4.16) in eq. (4.23) and eq. (4.24), we get a single equation for  $\Psi(r)$  which takes form as

$$\Psi''(r) + \frac{f'(r)}{f(r)}\Psi' + \left[\frac{q^2 A_t^{(0)2}(r)}{f^2(r)} - \frac{m^2}{f(r)}\right]\Psi(r) = 0 \tag{4.25}$$

where we have substitute the zeroth order of gauge field part from the gauge field expansion  $A_t(r, u, \theta) = A_t^{(0)}(r) + \epsilon A_t^{(1)}(r, u, \theta)$  near the critical temperature. Substitute  $\psi_u(r, u, \theta)$  and  $\psi_{\theta}(r, u, \theta)$  for  $l_p = 1$ , the zeroth order gauge field equation becomes

$$A_t^{(0)"}(r) + \frac{2}{r} A_t^{(0)'}(r) = \frac{2q^2}{r^2 f(r)} |\Psi(r)|^2 A_t^{(0)}(r)$$
(4.26)

The above two field equations are same with the field equations for vector field model in literature. Therefore, the critical temperature and the temperature dependence condensation operator value will be unchanged. To get the solution of the fields, we need to know the asymptotic behavior of the fields. At the asymptotic limit, we consider  $f(r) \approx r^2$  and  $\mathcal{O}(r^4) = \infty$ . Using this, we obtain the field equation near boundary

$$\Psi''(r) + \frac{2}{r}\Psi'(r) - \frac{m^2}{r^2}\Psi(r) = 0 \tag{4.27}$$

$$A_t^{(0)"}(r) + \frac{2}{r} A_t^{(0)'}(r) = 0 (4.28)$$

Using the gauge/gravity duality, the asymptotic behavior of the field reads

$$\Psi(r) = \frac{\Psi_{-}}{r^{\delta_{-}-1}} + \frac{\Psi_{+}}{r^{\delta_{+}-1}}; \qquad A_{t}^{(0)}(r) = \mu - \frac{\rho}{r}$$
(4.29)

where  $\delta_{\pm} = \frac{1}{2}[3 \pm \sqrt{1 + 4m^2}]$  is the scaling dimension,  $\mu$  and  $\rho$  is the chemical potential and the charge density respectively and  $\Psi_{\pm}$  maps to temperature dependent condensation operator value of the boundary theory. The Breitenlohner-Freedman mass bound [51, 52] for this holographic set-up is  $m_{\rm BF}^2 \geq -\frac{1}{4}$ . Under the coordinate transformation  $z = \frac{r_h}{r}$ , the metric field reads

$$f(z) = \frac{r_h^2}{z^2} g(z); \quad g(z) = 1 - z^3.$$
 (4.30)

In the z-coordinate, the field equations become

$$\frac{d^2\Psi(z)}{dz^2} + \frac{g'(z)}{g(z)}\frac{d\Psi(z)}{dz} + \left[\frac{q^2(A_t^{(0)}(z))^2}{r_h^2g^2(z)} - \frac{m^2}{z^2g(z)}\right]\Psi(z) = 0 \tag{4.31}$$

$$\frac{d^2 A_t^{(0)}(z)}{dz^2} - \frac{2q^2}{r_h^2 g(z)} |\Psi(z)|^2 A_t^{(0)}(z) = 0$$
 (4.32)

At  $T = T_c$ , the matter field  $\Psi(z) = 0$  which leads to the zeroth order gauge field eq. (4.32)

$$\frac{d^2 A_t^{(0)}(z)}{dz^2} = 0. (4.33)$$

Using the aymptotic behavior of fields (4.29), the solution of the above equation reads

$$A_t^{(0)}(z) = \lambda r_{h(c)}(1-z), \qquad (4.34)$$

where  $\lambda = \frac{\rho}{r_{h(c)}^2}$ . We can write the radial part of the matter field in following form

$$\Psi(z) = \frac{C_p}{r_h^{\delta - 1}} z^{\delta - 1} F(z) \tag{4.35}$$

where F(z) is the trail function for Sturm-Liouville eigenvalue method,  $\delta(=\delta_{\pm})$  is the scaling dimension and  $C_p$  is unknown constant which need to be determined. We now substitute this in the matter field equation which yields

$$\frac{d^{2}F(z)}{dz^{2}} + \left[\frac{2(\delta - 1)}{z} + \frac{g'(z)}{g(z)}\right] \frac{dF(z)}{dz} + \left[\frac{(\delta - 1)(\delta - 2)}{z^{2}} + \frac{g'(z)}{g(z)} \frac{(\delta - 1)}{z} - \frac{m^{2}}{z^{2}g(z)}\right] F(z) + \frac{\tilde{\lambda}^{2}(1 - z)^{2}}{g^{2}(z)} F(z) = 0$$
(4.36)

δ	$ ilde{\lambda}^2$	$ ilde{lpha}$	$T_c$
$\frac{5}{4}$	1.2418	0.1426	$T_c = 0.226\sqrt{q\rho}$
$\frac{7}{4}$	7.8766	0.4017	$T_c = 0.142\sqrt{q\rho}$

**Table 1.** Critical temperature for different scaling dimension for  $m^2 = -\frac{3}{16}$ .

where  $\tilde{\lambda} = q\lambda$ . The above equation can be written in the Sturm-Liouville form

$$\frac{d}{dz} \{ p(z)F'(z) \} + q(z)F(z) + \tilde{\lambda}^2 r(z)F(z) = 0$$
 (4.37)

with

$$p(z) = z^{2\delta - 2}g(z), r(z) = \frac{z^{2\delta - 2}}{g(z)}(1 - z)^{2}$$

$$q(z) = z^{2\delta - 2}g(z)\left\{\frac{(\delta - 1)(\delta - 2)}{z^{2}} + \frac{g'(z)}{g(z)}\frac{(\delta - 1)}{z} - \frac{m^{2}}{g(z)z^{2}}\right\}. (4.38)$$

The above identification enables us to write down an equation for the eigenvalue  $\tilde{\lambda}^2$  which minimizes the expression

$$\tilde{\lambda}^2 = \frac{\int_0^1 dz \ \{p(z)[F'(z)]^2 - q(z)[F(z)]^2\}}{\int_0^1 dz \ r(z)[F(z)]^2} \,. \tag{4.39}$$

For the estimation of  $\tilde{\lambda}^2$ , we shall now use the trial function  $F = F_{\tilde{\alpha}}(z) \equiv 1 - \tilde{\alpha}z^2$  which satisfies the conditions F(0) = 1 and F'(0) = 0. The critical temperature reads from eq. (4.2)

$$T_c = \frac{3}{4\pi} \frac{\sqrt{q\rho}}{\sqrt{\tilde{\lambda}}} \tag{4.40}$$

where the Sturm-Liouville eigenvalue  $\tilde{\lambda}$  is estimated from eq. (4.39). For  $m^2 = -\frac{3}{16}$ , the scaling dimensions are  $\delta = \delta_- = \frac{5}{4}$  and  $\delta = \delta_+ = \frac{7}{4}$ . We have shown the critical temperatures in the table 1. The critical temperature for  $\delta = 2$  (setting  $m^2 = 0$ ) is  $T_c = 0.124\sqrt{\rho}$  which matches with the result from the non-abelian model [23].

We now move to calculate the constant  $C_p$  from the gauge field equation near  $T_c$ . Substituting eq. (4.35) in eq. (4.32), we get

$$\frac{d^2 \mathcal{A}_t^{(0)}(z)}{dz^2} = \frac{C_p^2}{r_h^{2\delta}} \mathcal{B}(z) \mathcal{A}_t^{(0)}(z)$$
(4.41)

where  $\mathcal{B}(z) = 2q^2z^{2\delta-2}\frac{F^2(z)}{g(z)}$ . We may now expand  $\mathcal{A}_t^{(0)}(z)$  in the small parameter  $\frac{\mathcal{C}_p^2}{r_p^{2\delta}}$  as

$$\frac{\mathcal{A}_{t}^{(0)}(z)}{r_{h}} = \lambda(1-z) + \frac{C_{p}^{2}}{r_{h}^{2\delta}}\chi(z)$$
 (4.42)

with  $\chi(1) = 0 = \chi'(1)$ . From eq. (4.42), we get the asymptotic behavior (near z = 0) of the gauge field. Comparing the both equations of the gauge field about z = 0, we obtain

$$\mu - \frac{\rho}{r_h} z = \lambda r_h (1 - z) + \frac{C_p^2}{r_h^{2\delta - 1}} \left\{ \chi(0) + z \chi'(0) + \ldots \right\}$$
 (4.43)

Comparing the coefficient of z on both sides of eq. (4.43), we obtain

$$-\frac{\rho}{r_h^2} = -\lambda + \frac{C_p^2}{r_h^{2\delta}} \chi_s'(0). \tag{4.44}$$

We now need to find out the  $\chi'(0)$  by substituting eq. (4.42) in eq. (4.41). Comparing the coefficient of  $\frac{C_p^2}{r_h^{2\delta}}$  of left hand side and right hand side of the eq. (4.41), we get the equation for the correction  $\chi(z)$  near to the critical temperature

$$\chi''(z) = \lambda \mathcal{B}(z)(1-z). \tag{4.45}$$

Using the boundary condition of  $\chi(z)$ , we integrate (4.45) between the limits z=0 and z=1 which gives

$$\chi'(z)\mid_{z\to 0} = -\lambda \mathcal{B}_s \tag{4.46}$$

where  $\mathcal{B}_s = 2q^2 \int_0^1 dz \frac{z^{2\delta-2}(1-\tilde{\alpha}z^2)^2}{1+z+z^2}$ . Using eq. (4.46) and eq. (4.44), we obtain

$$C_p^2 = \frac{r_h^{2\delta}}{\mathcal{B}_s} \left[ \frac{r_{h(c)}^2}{r_h^2} - 1 \right] \tag{4.47}$$

where the definition of  $\lambda$  is used. Using the expression for the critical temperature eq. (4.47), we get

$$C_p^2 = \frac{(4\pi T)^{2\delta}}{\mathcal{B}_s[3]^{2\delta}} \left(\frac{T_c}{T}\right)^2 \left[1 - \left(\frac{T}{T_c}\right)^2\right]. \tag{4.48}$$

Using the fact that  $T \approx T_c$ , we can write  $T^{2\delta} \left(\frac{T_c}{T}\right)^2 \left[1 - \left(\frac{T}{T_c}\right)^2\right] \approx 2T_c^{2\delta} \left[1 - \left(\frac{T}{T_c}\right)\right]$ . Using this, we finally obtain the constant which gives the temperature dependence condensation value in following form

$$C_p = \sqrt{\frac{2}{\mathcal{B}_s}} \left[ \frac{4\pi}{3} \right]^{\delta} T_c^{\delta} \sqrt{1 - \frac{T}{T_c}} = \beta T_c^{\delta} \sqrt{1 - \frac{T}{T_c}}, \qquad (4.49)$$

where  $\beta = \sqrt{\frac{2}{\mathcal{B}_s}} \left[ \frac{4\pi}{3} \right]^{\delta}$ . Near the critical temperature, the radial part of the scalar field solution now takes form

$$\Psi(z) = \tilde{\beta} T_c \sqrt{1 - \frac{T}{T_c}} z^{\delta - 1} (1 - \tilde{\alpha} z^2) = \tilde{\beta} T_c \sqrt{1 - \frac{T}{T_c}} \tilde{F}(z)$$

$$(4.50)$$

where  $\tilde{\beta} = \sqrt{\frac{2}{\mathcal{B}_s}} \left[ \frac{4\pi}{3} \right]$  and  $\tilde{F}(z) = z^{\delta-1}(1 - \tilde{\alpha}z^2)$ . Given value of  $m^2$  and  $\delta$ , the value of  $\tilde{\beta}$  and  $\tilde{\alpha}$  are fixed from the SL method. For  $m^2 = -\frac{3}{16}$ , we get the value of  $\tilde{\beta} = 7.359$  and  $\tilde{\beta} = 11.96$  for  $\delta_- = \frac{5}{4}$  and  $\delta_+ = \frac{7}{4}$  respectively.

# 4.3 Gap structure in vector field model

We would like to mention the general prescription for the mapping between the order parameter (gap function) and the matter field by the near boundary behavior of the bulk field  $\psi$ :

$$\psi(z, u, \theta) \sim \langle \mathcal{O}(u, \theta) \rangle z^{\delta - 1}, \quad \tilde{\psi}(z, k, \theta) \sim \Delta_{\vec{k}}(k, \theta) z^{\delta - 1},$$
 (4.51)

in the limit  $z \to 0$ . Here  $\tilde{\psi}(z,k,\theta) = \int d^2x e^{i\vec{k}\cdot\vec{x}}\psi(z,u,\theta)$  is the Fourier transform and  $k = \sqrt{k_x^2 + k_y^2}$ . Since the radial coordinate in gravity theory is associated with the energy in boundary theory, the temperature dependence is solely coming from the radial part of the field  $\Psi(z)$  and angle dependence is from the solution  $\mathcal{R}(u,\theta)$  so that we can see that these dependencies are factorized as in the eq. (4.13). From this, the angle dependent condensation operator can be written as

$$\langle \mathcal{O} \rangle = \Delta(T)\mathcal{H}(u,\theta), \quad \Delta_k = \Delta(T)\mathcal{I}(k_x, k_y),$$
 (4.52)

where  $\mathcal{H}(u,\theta)$  is  $\mathcal{R}(u,\theta)$  upto a constant and  $\mathcal{I}(k_x,k_y)$  is the Fourier transformation of  $\mathcal{H}(u,\theta)$ . From eq. (4.50), we can write the solution near boundary for ground state as

$$\psi_u = \tilde{\beta} T_c \sqrt{1 - \frac{T}{T_c}} \cos \theta z^{\delta - 1} \quad \text{and} \quad \psi_\theta = -\tilde{\beta} T_c \sqrt{1 - \frac{T}{T_c}} u \sin \theta z^{\delta - 1}, \tag{4.53}$$

from which

$$\mathcal{H}_u(u,\theta) = \cos\theta, \qquad \mathcal{H}_\theta(u,\theta) = -u\sin\theta,$$
 (4.54)

$$\Delta(T) = \tilde{\beta} T_c \sqrt{1 - \frac{T}{T_c}} = \begin{cases} 7.359 \ T_c \sqrt{1 - \frac{T}{T_c}} & \text{for } \delta = \delta_- = \frac{5}{4} \\ 11.96 \ T_c \sqrt{1 - \frac{T}{T_c}} & \text{for } \delta = \delta_+ = \frac{7}{4} \end{cases}$$
 (4.55)

The Fourier transformation of  $\mathcal{H}_u(u,\theta)$  and  $\mathcal{H}_{\theta}(u,\theta)$  gives<sup>3</sup>

$$\Delta_k^{(u)} = \Delta(T)\mathcal{I}_u(k_x, k_y) \quad \text{and} \quad \Delta_k^{(\theta)} = \Delta(T)\mathcal{I}_\theta(k_x, k_y)$$
 (4.56)

where

$$\mathcal{I}_{u}(k_{x}, k_{y}) = -2\pi a^{2} \frac{iak}{6} {}_{1}F_{2}\left(\frac{3}{2}; 2, \frac{5}{2}; \frac{-a^{2}k^{2}}{4}\right) \cos \theta, \quad \mathcal{I}_{\theta}(k_{x}, k_{y}) = 2\pi a^{2} \frac{iJ_{2}(ak)}{k} \sin \theta,$$

$$(4.57)$$

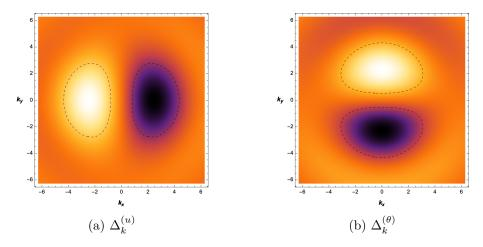
with  $_1F_2\left(\frac{3}{2};2,\frac{5}{2};\frac{-a^2k^2}{4}\right)$  being a hypergeometric function. Inspite of their major difference, the gap structure from this two components are connected by the just phase factor  $\psi_u(r,u,\theta)$  and  $\psi_\theta(r,u,\theta)$  are related by eq. (4.6). See the density plots in the figure 1 where we draw the p-wave gap function for fixed value of a. We now focus on the gap function  $\Delta_k^{(u)}$  since  $\psi_u$  represents the order parameter of the system. The ratio  $\frac{\Delta_k^{(u)}}{T_c}$  is shown in figure 2 for  $m^2 = -\frac{3}{16}$  at  $T = 0.9T_c$ .

# 4.4 Angular dependent waves in scalar field model

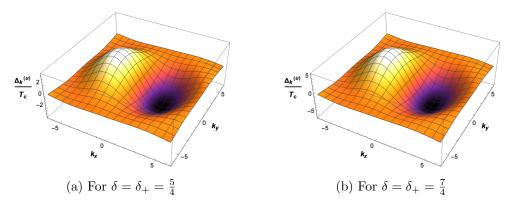
Our task is now to ask whether the p-wave gap function can be simply obtained from a scalar order model and if not, to ask what is the differences between the p-wave states

$$\mathcal{I}(k_x, k_y) = \int_0^a \int_0^{2\pi} \mathcal{H}(u, \theta) e^{-iu(k_x \cos \theta + k_y \sin \theta)} u du d\theta.$$

 $<sup>^3\</sup>mathrm{Two}$  dimensional Fourier transformation is given by



**Figure 1.** Two components gap function from vector wave model with  $l_p = 1$ .



**Figure 2.** The p-wave gap function (order parameter) for  $m^2 = -\frac{3}{16}$  with  $T = 0.9T_c$ .

in vector model and the scalar model? We examine the angle dependent scalar field in the Abelian-Higgs Model in appendix A. In this section, we describe just physics of angle dependent wave states in the scalar field model.

When we consider the angle dependent fields in the scalar field model, two dimensional Laplacian appears in the matter field equations. Here, we are interested on the solution of the Laplacian part only in the matter field equation. After expanding both fields, we will be able to use the separation variables method for solving the Laplacian part of the matter field equations. Substituting  $\mathcal{R}(u,\theta) = R(u)\Theta(\theta)$  in the Laplacian part of the matter field eq. (A.12), we obtain

$$\frac{\partial_u[u\partial_u R(u)]}{uR(u)} + \frac{1}{u^2} \frac{\partial_\theta^2 \Theta(\theta)}{\Theta(\theta)} = -\alpha^2.$$
 (4.58)

The angle dependence part is separated by the separation constant l in which equation takes form

$$\frac{d^2\Theta(\theta)}{d\theta^2} + l^2\Theta(\theta) = 0. \tag{4.59}$$

The solution can be chosen such that  $\Theta(\theta) = e^{il\theta}$ , where l can be identified as angular

quantum number. Using the separation constant l, the equation (4.58) now becomes

$$\frac{d^2R(u)}{du^2} + \frac{1}{u}\frac{dR}{du} + \left(\alpha^2 - \frac{l^2}{u^2}\right)R(u) = 0,$$
(4.60)

which is nothing but the Bessel equation whose solution takes form

$$R(u) = J_l(\alpha u) \tag{4.61}$$

for the finiteness at the origin u = 0. The value of u runs from 0 to system size a. The R(u) should vanish at the boundary of the system for which we have to set  $\alpha = \frac{\alpha_{l1}}{a}$  where  $\alpha_{l1}$  is the first zero of the  $J_l$  polynomial. The solution now reads

$$R(u) = J_l \left( \alpha_{l1} \frac{u}{a} \right) . \tag{4.62}$$

We can finally express the solution  $\mathcal{R}(u,\theta)$  in the following form

$$\mathcal{R}(u,\theta) = R(u)\Theta(\theta) = J_l\left(\frac{\alpha_{l1}}{a}u\right)e^{il\theta}.$$
 (4.63)

For the angular momentum l=0, the ground state is independent of  $\theta$  which implies that the ground state in the scalar field model is represented by s-wave state. The wave state for non-zero l represents the excited states in the scalar field model. Since  $\alpha=0$  in eq. (A.13) recovers the field eq. (3.5), we set  $\alpha_{01}=0$  for l=0 which gives trivial solution of  $\mathcal{R}(u,\theta)=1$  for s-wave state. To visualize the wave in momentum space, we now make the Fourier transformation of this solution  $\mathcal{R}(u,\theta)$  which yields as follow

$$\mathcal{I}(k,\phi) = \int_0^a \int_0^{2\pi} J_l\left(\frac{\alpha_{l1}}{a}u\right) e^{il\theta} e^{-iku\cos(\theta - \phi)} u du d\theta \tag{4.64}$$

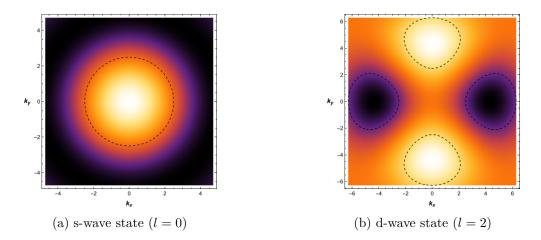
where  $k = \sqrt{k_x^2 + k_y^2}$ ,  $k_x = k \cos \phi$ ,  $k_y = k \sin \phi$  and  $\phi$  is the angle in momentum space. After some calculation, we obtain

$$\mathcal{I}(k,\phi) = 2\pi a^2 (-i)^l e^{il\phi} \frac{\left[\alpha_{l1} J_{l-1}(\alpha_{l1}) J_l(ka) - ka J_{l-1}(ka) J_l(\alpha_{l1})\right]}{k^2 a^2 - \alpha_{l1}^2}$$
(4.65)

This result is very crucial for understanding the different wave state structures in the scalar field model. We can identify the angles in coordinate space and that in momentum space,  $\phi = \theta$  as it is well known, the states in momentum space become

$$\mathcal{I}(k,\theta) = \begin{cases}
2\pi a^2 \frac{J_1(ka)}{ka} & \text{for } l = 0 \\
2\pi a^2 (-i)^l e^{il\theta} \frac{\alpha_{l1} J_{l-1}(\alpha_{l1}) J_l(ka)}{k^2 a^2 - \alpha_{l1}^2} & \text{otherwise}
\end{cases}$$
(4.66)

The  $\alpha_{l1}$  values are  $\alpha_{01} = 0$ ,  $\alpha_{11} = 3.8317$ ,  $\alpha_{21} = 5.1356$  for s, p, d-wave state respectively. Using real part of  $\mathcal{I}(k,\theta)$  (4.66), the density plot of s, d-wave states in momentum space are presented in figure 3, where  $k_x$  and  $k_y$  is expressed in inverse unit of a.



**Figure 3.** Density plot of *l*-wave states in momentum space.  $\alpha_{01} = 0, \alpha_{21} = 5.1356$  for l = 0, 2 respectively.

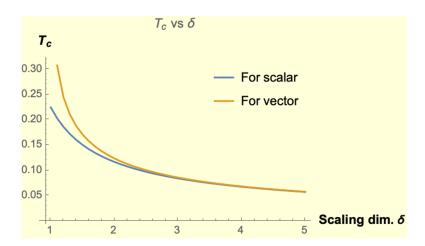


Figure 4. Comparing  $T_c$  in the Vector vs Scalar models.

## 5 Comparing the scalar field vs the vector field models

## 5.1 The critical temperatures

We already know that the ground state in scalar model is in s-wave state and the ground state in vector field model is in p-wave state. In this subsection, we will discuss the critical temperature of the ground state in both models and compare them for each value of scaling dimension  $\delta$ . For example, at the same value of the scaling dimension  $\delta = 2$ , the critical temperature for vector field is  $T_c = 0.124\sqrt{\rho}$  while that of the scalar field model  $(T_c = 0.117\sqrt{\rho})$  so that

$$T_c^{p\text{-wave}} > T_c^{s\text{-wave}}.$$
 (5.1)

This interesting result continue to hold for other values of  $\delta$ . The critical temperature for p-wave state matches with the results of non-abelian holographic model. See figure 4. The difference in the critical temperature of ground state in both models is mainly because of the difference in q(z) in Sturm-Liouville form whereas p(z), r(z) are same in both models. For the

ground state in scalar field model, we can write  $q_s(z) = z^{2\delta-2}g(z) \left[ \frac{\delta(\delta-3)}{z^2} + \frac{g'(z)\delta}{zg(z)} - \frac{m^2}{z^2g(z)} \right]$  if we recast eq. (A.23) in Sturm-Liouville form. If we denote q(z) as  $q_v(z)$  (from eq. (4.38)) for vector field model, then the difference

$$q_v(z) - q_s(z) = z^{2\delta - 1},$$
 (5.2)

which leads lower  $\tilde{\lambda}$  values in vector field model. This is the mathematical reason for higher  $T_c$  in vector field model. The possible physical reason for this interesting feature in holographic setup may be lurk in the instability of the bulk field since mass of the fields are different for same value of the scaling dimension. The mass of the scalar field and the vector field are  $m_s^2 = \delta(\delta - 3)$  and  $m_v^2 = (\delta - 1)(\delta - 2)$  respectively, they are related by

$$m_v^2 = m_s^2 + 2, (5.3)$$

which is responsible for the simple result of eq. (5.2). Before we finish this subsection, we mention that in the ref. [30], the competition between the s-and p-wave condensations were studied. However, the authors compared p-wave and s-wave such that the p-wave model has fixed conformal weight 2 while the s-wave model has varying weights. In contrast, we compared s-wave and p-wave at the same weight for various values of weight. In the presence of the condensate and the charge density, it is not necessary to respect the Lorentz invariance and density operator and current operator may have different weights.

#### 5.2 Comparing p-wave states in vector and scalar models

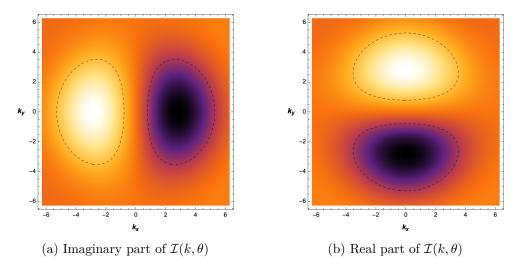
The p-wave state in the scalar field model is in the excited state of the system while that state in the vector field model is the ground state. Nevertheless they can be the same since they are states in different models. Therefore the question here is how much they are different if they are different. Before we compare these, we would like to mention that the condensation to p-wave state in the scalar field model is possible only under the constraint such that s-wave condensation is forbidden for some reason. In such situation, the p-wave state is the ground state in the scalar field model. Then one may ask whether the p-wave gap structure in scalar field model and in vector field model are similar or not. We only need to focus on the momentum dependent part  $\mathcal{I}(k,\theta)$  of the gap function here. From the scalar field model, the excited p-wave state in momentum space is represented by (from eq. (4.66))

$$\mathcal{I}(k,\theta) = -2\pi a^2 i \frac{\alpha_{11} J_0(\alpha_{11}) J_1(ka)}{k^2 a^2 - \alpha_{11}^2} e^{i\theta}$$
(5.4)

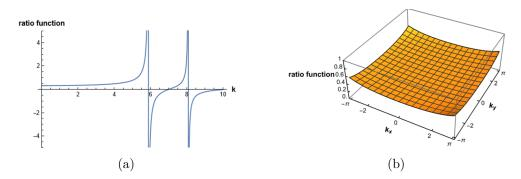
The momentum dependence part of the gap energy in vector field model reads

$$\mathcal{I}_{u}(k,\theta) = -2\pi a^{2} \frac{iak}{6} {}_{1}F_{2}\left(\frac{3}{2}; 2, \frac{5}{2}; \frac{-a^{2}k^{2}}{4}\right) \cos\theta \text{ and } \mathcal{I}_{\theta}(k,\theta) = 2\pi a^{2} \frac{iJ_{2}(ak)}{k} \sin\theta \quad (5.5)$$

Since  $\mathcal{I}_u(k,\theta)$  and  $\mathcal{I}_{\theta}(k,\theta)$  are related and  $\psi_u$  is the measure of the order parameter, we now discuss only about the  $\mathcal{I}_u(k,\theta)$  part from the gap energy  $\Delta_k^{(u)}$ . From the figure 1 and



**Figure 5.** The excited *p*-wave state from the scalar field model.



**Figure 6.** The plot of the ratio function.

figure 5, we observe that the density plot of the imaginary part of  $\mathcal{I}(k,\theta)$  is very similar to the density plot of  $\mathcal{I}_u(k,\theta)$ . We now take the ratio between this two function

$$\frac{Im.(\mathcal{I}(k,\theta))}{\mathcal{I}_u(k,\theta)} = \frac{\alpha_{11}J_0(\alpha_{11})J_1(ka)}{(k^2a^2 - \alpha_{11}^2)ka} \frac{6}{{}_1F_2\left(\frac{3}{2}; 2, \frac{5}{2}; \frac{-a^2k^2}{4}\right)}$$
(5.6)

which is independent of  $\theta$ . We can now plot this ratio function (5.6) in figure 6 for fixed value of a, which is almost constant function for  $ka \ll 1.^4$  Notice, however, that this ratio function diverges at the roots of the generalized hypergeometric function. The first of which is ka = 5.8843.

## 6 Discussion

In this paper, we have investigated the angle dependent gap structures in the vector field models. In order to understand the necessity of the vector field model for p-wave superconductors, we have started with the vector field model. We showed that the normalizable

<sup>&</sup>lt;sup>4</sup>If we consider ka < 1, then we can write this ratio function as  $\frac{Im.(\mathcal{I}(k,\theta))}{\mathcal{I}_u(k,\theta)} \approx 0.32 + 0.006k^2a^2$ . In this limit ka < 1, we can neglect the higher order terms in  $k^2a^2$ .

ground states of this system is given by the p-wave state while the state with  $l_p = 0$  is not normalizable. Therefore, the p-wave ground state can be achieved only from the vector field model. We have found that the order parameter for vector field model is represented by  $\psi_u$ , not the  $\psi_x$  since  $\psi_x$  does not have any angular dependency.

We then explore the angular dependence in the scalar field model, where all l-wave states are available. Here the ground state of the system is from the s-wave state. For l > 0, they are excited states of the system. We have then compare the momentum dependent part  $\mathcal{I}_{k,\theta}$  of gap function from the scalar field model and the vector field model. We observe that the structure of both gap energy is almost same for small momentum range. The point is that p- and d-wave gap structures can be explained through the scalar field model if we assume that the states for lower value of angular momentum number (l = 0, 1) is forbidden in the scalar field model.

We also studied the critical temperature in the probe approximation of the gravity background using matrix-eigenvalue algorithm method and Sturm-Liouville's eigenvalue method for different scaling dimensions. Another interesting point is that the critical temperature for the ground state of vector field model is higher than the ground state of the scalar field model for same value of the scaling dimensions.

We would now like to mention the drawbacks and future works. The Fermi surface is not easily demonstrated in our set-up, where fermions are not included at all. The appearance of Fermi arc and Fermi surface is only possible when one consider the interaction between fermion and tensor field in holographic set-up [38]. We will come back to this issue in the future work.

# Acknowledgments

DG would like to thank Taewon Yuk for various discussions and for helping in using the Mathematica. This work is supported by Mid-career Researcher Program through the National Research Foundation of Korea grant No. NRF-2021R1A2B5B02002603. This research of SJS was also supported by BrainLink program funded by the Ministry of Science and ICT through the National Research Foundation of Korea (2022H1D3A3A01077468). The work of YC is supported by NRF Grant No. 2020-R1A2C2-007930. We thank the APCTP for the hospitality during the focus program, where part of this work was discussed.

# A Abelian-Higgs model with angular dependent scalar field

In the scalar order model, angular dependent matter field and gauge ansatz are

$$\psi = \psi(r, u, \theta), \qquad A = A_t(r, u, \theta)dt$$
 (A.1)

Using the fields ansatz (A.1) in fields eq. (3.3), we obtain the gauge field and the scalar field equation

$$\partial_{r}[r^{2}\partial_{r}A_{t}(r,u,\theta)] + \frac{1}{f(r)} \left[ \frac{\partial_{u}[u\partial_{u}A_{t}(r,u,\theta)]}{u} + \frac{\partial_{\theta}^{2}A_{t}(r,u,\theta)}{u^{2}} \right] = \frac{2q^{2}r^{2}}{f(r)} |\psi(r,u,\theta)|^{2} A_{t}(r,u,\theta) \quad (A.2)$$

$$\partial_{r}[r^{2}f(r)\partial_{r}\psi(r,u,\theta)] + \left[ \frac{\partial_{u}[u\partial_{u}\psi(r,u,\theta)]}{u} + \frac{\partial_{\theta}^{2}\psi(r,u,\theta)}{u^{2}} \right] = r^{2} \left[ -\frac{q^{2}A_{t}^{2}(r,u,\theta)}{f(r)} + m^{2} \right] \psi(r,u,\theta). \quad (A.3)$$

Because of the non-linear coupling term, we can not use the separation variables technique to solve eqs. (A.2), (A.3). We therefore expand the both field as a series in a small parameter  $\epsilon$ :

$$A_t(r, u, \theta) = \mathcal{A}_t^{(0)}(r) + \epsilon A_t^{(1)}(r, u, \theta) + \dots$$
(A.4)

$$\psi(r, u, \theta) = \Psi^{(0)}(r) + \sqrt{\epsilon}\psi^{(1)}(r, u, \theta) + \dots$$
(A.5)

Comparing the power of  $\epsilon$  in fields equations (A.2), (A.3), we obtain for gauge field

$$\epsilon^{0}: \quad \frac{d^{2}\mathcal{A}_{t}^{(0)}(r)}{dr^{2}} + \frac{2}{r}\frac{d\mathcal{A}_{t}^{(0)}(r)}{dr} = \frac{2q^{2}}{f(r)}|\Psi^{(0)}(r)|^{2}\mathcal{A}_{t}^{(0)}(r)$$
(A.6)

$$\epsilon^{1}: \quad \partial_{r}^{2} A_{t}^{(1)}(r, u, \theta) + \frac{2}{r} \partial_{r} A_{t}^{(1)}(r, u, \theta) + \frac{1}{r^{2} f(r)} \left[ \partial_{u}^{2} A_{t}^{(1)}(r, u, \theta) + \frac{\partial_{u} A_{t}^{(1)}(r, u, \theta)}{u} \right]$$

$$\left. + \frac{\partial_{\theta}^{2} A_{t}^{(1)}(r,u,\theta)}{u^{2}} \right] = \frac{2q^{2}}{f(r)} \left\{ |\psi^{(1)}(r,u,\theta)|^{2} \mathcal{A}_{t}^{(0)}(r) + |\Psi^{(0)}(r)|^{2} \mathcal{A}_{t}^{(1)}(r,u,\theta) \right\} \quad (A.7)$$

and those for the matter field

$$\epsilon^{0}: \quad \frac{d^{2}\Psi^{(0)}(r)}{dr^{2}} + \left[\frac{\partial_{r}f(r)}{f(r)} + \frac{2}{r}\right] \frac{d\Psi^{(0)}(r)}{dr} = \left[-\frac{q^{2}\mathcal{A}_{t}^{(0)2}(r)}{f^{2}(r)} + \frac{m^{2}}{f(r)}\right] \Psi^{(0)}(r) \tag{A.8}$$

$$\sqrt{\epsilon}: \quad \partial_r^2 \psi^{(1)}(r, u, \theta) + \left[\frac{\partial_r f(r)}{f(r)} + \frac{2}{r}\right] \partial_r \psi^{(1)}(r, u, \theta) + \frac{1}{r^2 f(r)} \left[\partial_u^2 \psi^{(1)}(r, u, u, \theta) + \frac{1}{r^2 f(r)} \left[\partial_u^2 \psi^{(1)}(r, u, u, \theta) + \frac{1}{r^2 f(r)} \left[\partial$$

$$+\frac{\partial_u \psi^{(1)}(r, u, \theta)}{u} + \frac{\partial_\theta^2 \psi^{(1)}(r, u, \theta)}{u^2} \right] = \left[ -\frac{q^2 \mathcal{A}_t^{(0)2}(r)}{f^2(r)} + \frac{m^2}{f(r)} \right] \psi^{(1)}(r, u, \theta). \tag{A.9}$$

Since we expand the fields at near  $T_c$ , we can identify the small parameter  $\epsilon = 1 - \frac{T}{T_c}$ . Since  $\psi(r, u, \theta) = 0$  at  $T = T_c$  and at the nodes, we have to set  $\Psi^{(0)}(r) = 0$ . Therefore, the matter field can be expressed as

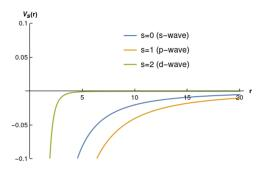
$$\psi(r, u, \theta) = \psi^{(1)}(r, u, \theta) \sqrt{1 - \frac{T}{T_c}}$$
 (A.10)

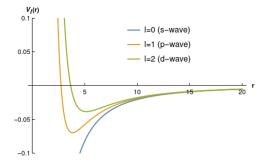
We now need to solve  $\psi^{(1)}(r, u, \theta)$  in order to know the gap structure since  $\psi(\infty, u, \theta)$  is the order parameter of the boundary theory. Using the separation of variables method in eq. (A.9), scalar field can be separate out as

$$\psi^{(1)}(r, u, \theta) = \Psi^{(1)}(r)\mathcal{R}(u, \theta).$$
 (A.11)

With this, the scalar field equation now becomes

$$\frac{1}{\Psi^{(1)}(r)} \left[ \frac{d^2 \Psi^{(1)}(r)}{dr^2} + \left\{ \frac{\partial_r f(r)}{f(r)} + \frac{2}{r} \right\} \frac{d\Psi^{(1)}(r)}{dr} \right] + \left\{ \frac{q^2 A_t^{(0)2}(r)}{f^2(r)} - \frac{m^2}{f(r)} \right\} \\
= -\frac{1}{r^2 f(r)} \frac{1}{\mathcal{R}(u,\theta)} \left[ \partial_u^2 \mathcal{R}(u,\theta) + \frac{\partial_u \mathcal{R}(u,\theta)}{u} + \frac{\partial_\theta^2 \mathcal{R}(u,\theta)}{u^2} \right] := \alpha^2 .$$
(A.12)





- (a)  $V_s(r)$  from generalized spin field model
- (b)  $V_l(r)$  from scalar field model

Figure 7. Plot of  $V_s(r)$  and  $V_l(r)$  for  $m^2=-2$  with Schwarzschild-AdS<sub>4</sub> metric with  $r_h=1$  in different wave states s,p,d. Left figure is for spin field model with different spin value and the figure in right hand side is for Abelian-Higgs model with  $\alpha=\frac{\alpha_{l1}}{a}=0,3.8317,5.1356$  (setting a=1) for different angular momentum value l=0,1,2 respectively. Here l=1 and l=2 represent the excited states in the scalar field model.

Right hand side of the above equation is two dimensional Laplacian in  $u, \theta$  coordinate. Using the separation constant  $\alpha^2$ , the radial part of the matter field becomes

$$\frac{d^2\Psi^{(1)}(r)}{dr^2} + \left\{\frac{\partial_r f(r)}{f(r)} + \frac{2}{r}\right\} \frac{d\Psi^{(1)}(r)}{dr} + \left\{\frac{q^2 A_t^{(0)2}(r)}{f^2(r)} - \frac{m^2}{f(r)} - \frac{\alpha^2}{r^2 f(r)}\right\} \Psi^{(1)}(r) = 0. \tag{A.13}$$

For  $\alpha = 0$ , the above equation becomes same as eq. (3.5) which tells us that the trivial solution of  $\mathcal{R}(u,\theta)$ =constant represents the solution of field without any angular dependency. The non-zero value of  $\alpha$  gives us the excited states for the scalar field model. The value of separation constant  $\alpha = \frac{\alpha_{l1}}{a}$  is determined by the first root the Bessel functions with angular quantum number l, where a is the system size (see section 5). We can now recast the radial part of the scalar field in the following form

$$\frac{d^2\Psi^{(1)}(r)}{dr^2} + \left\{\frac{\partial_r f(r)}{f(r)} + \frac{2}{r}\right\} \frac{d\Psi^{(1)}(r)}{dr} + \left\{\frac{q^2 A_t^{(0)2}(r)}{f^2(r)} - V_l(r)\right\} \Psi^{(1)}(r) = 0 \tag{A.14}$$

where the effective potential,  $V_l(r)$ , is given by

$$V_l(r) = \frac{m^2}{f(r)} + \frac{\alpha^2}{r^2 f(r)}.$$
 (A.15)

We would like to mention that some feature of  $V_l(r)$  are quite different from the "effective potential" of the ground states in (3.21), which has no centrifugal potential  $1/r^2$  for s=0,1. We will need to consider the vector field (s=1) model and tensor field model (s=2) to get the ground state of the p-wave and d-wave superconductors respectively, simply because the higher values of l in scalar field model represent the excited states of the system. In the figure 7, the "effective potential"  $V_s(r)$  (3.21) and  $V_l(r)$  (A.15) are shown for  $m^2 = -2$  for different l-wave states. The figure in right hand side in figure 7 reveals similar physics with hydrogen like atom.

# A.1 The critical temperature

The zeroth order and first order gauge field equations

$$\frac{d^2 \mathcal{A}_t^{(0)}(r)}{dr^2} + \frac{2}{r} \frac{d \mathcal{A}_t^{(0)}(r)}{dr} = 0 \tag{A.16}$$

$$\partial_r^2 A_t^{(1)}(r, u, \theta) + \frac{2}{r} \partial_r A_t^{(1)}(r, u, \theta) + \frac{\nabla_{(2)}^2 A_t^{(1)}(r, u, \theta)}{r^2 f(r)} = \frac{2q^2}{f(r)} |\Psi^{(1)}(r) \mathcal{R}(u, \theta)|^2 \mathcal{A}_t^{(0)}(r) \quad (A.17)$$

where  $\nabla^2_{(2)}$  is the two dimensional Laplacian. The asymptotic solution of the zeroth order gauge field and the radial part of the first order matter field read [5]

$$\mathcal{A}_{t}^{(0)} = \mu - \frac{\rho}{r}, \quad \Psi^{(1)}(r) = \frac{\Psi_{-}}{r^{\delta_{-}}} + \frac{\Psi_{+}}{r^{\delta_{+}}}$$
 (A.18)

where  $\delta_{\pm} = \frac{1}{2}[3 \pm \sqrt{9 + 4m^2}]$  is the scaling dimension in the scalar field model which is different from the vector field model. In  $z = \frac{r_h}{r}$  coordinate, zeroth order gauge field and the radial part of the first order matter field yield with the identification of  $\alpha = \frac{\alpha_{l1}}{a}$ 

$$\frac{d^2 \mathcal{A}_t^{(0)}(z)}{dz^2} = 0 \qquad (A.19)$$

$$\frac{d^2\Psi^{(1)}(z)}{dz^2} + \left(\frac{g'(z)}{g(z)} - \frac{2}{z}\right)\frac{d\Psi^{(1)}(z)}{dz} + \left[\frac{q^2(\mathcal{A}_t^{(0)}(z))^2}{r_h^2g^2(z)} - \frac{m^2}{z^2g(z)} - \frac{\alpha_{l1}^2}{a^2r_h^2g(z)}\right]\Psi^{(1)}(z) = 0 \tag{A.20}$$

The first order gauge field becomes

$$\partial_z^2 A_t^{(1)}(z,u,\theta) + \frac{1}{r_h^2 g(z)} \nabla_{(2)}^2 A_t^{(1)}(z,u,\theta) = \frac{2q^2}{z^2 g(z)} \left( \Psi^{(1)}(z) \right)^2 J_l \left( \frac{\alpha_{l1}}{a} u \right)^2 \mathcal{A}_t^{(0)}(z). \tag{A.21}$$

To estimate the critical temperature, we just need to solve the zeroth order gauge field equation (A.19) and first order scalar field equation (A.20). At the critical temperature  $T = T_c$ , the solution of the zeroth order gauge field yields

$$\mathcal{A}_{t}^{(0)}(z) = \lambda r_{h(c)} (1 - z) \tag{A.22}$$

where  $\lambda$  will be computed from the matter field equation using Matrix-eigenvalue algorithm. We now substitute  $\mathcal{A}_t^{(0)}(z)$  (A.22) in the first order scalar field equation (A.20), we obtain

$$\frac{d^2\Psi^{(1)}(z)}{dz^2} + \left(\frac{g'(z)}{g(z)} - \frac{2}{z}\right)\frac{d\Psi^{(1)}(z)}{dz} - \left[\frac{m^2}{z^2g(z)} + \frac{\alpha_{l1}^2\lambda}{a^2\rho g(z)}\right]\Psi^{(1)}(z) + \frac{q^2\lambda^2(1-z)^2}{g^2(z)}\Psi^{(1)}(z) = 0 \tag{A.23}$$

Factoring out the behavior near the boundary z=0 and the horizon, we define

$$\Psi^{(1)}(z) = \frac{C_s}{r_b^{\delta}} z^{\delta} F(z) \qquad \text{where } F(z) = (z^2 + z + 1)^{-\tilde{\lambda}/\sqrt{3}} y(z)$$
(A.24)

where  $\tilde{\lambda} = q\lambda$ . Then, F is normalized as F(0) = 1. We now substitute this in the matter field equation (A.23) which yields

$$\frac{d^2y}{dz^2} + \frac{\left(1 - \frac{4}{\sqrt{3}}\tilde{\lambda} + 2\delta\right)z^3 + \frac{2\tilde{\lambda}}{\sqrt{3}}z^2 + \frac{2\tilde{\lambda}}{\sqrt{3}}z + 2(1 - \delta)}{z(z^3 - 1)}\frac{dy}{dz} \tag{A.25}$$

$$+\frac{\left(3\delta^2-4\sqrt{3}\delta\tilde{\lambda}+4\tilde{\lambda}^2\right)z^2-\left(-3h^2\tilde{\lambda}+4\tilde{\lambda}^2-2\sqrt{3}\delta\tilde{\lambda}+\sqrt{3}\tilde{\lambda}\right)z-2\sqrt{3}(1-\delta)\tilde{\lambda}}{3z(z^3-1)}y=0,$$

where  $h = \frac{\alpha_{l1}}{a\sqrt{q\rho}}$ . Notice that this is the generalized Heun's equation that has five regular singular points at  $z = 0, 1, \frac{-1 \pm \sqrt{3}i}{2}, \infty$ . Substituting  $y(z) = \sum_{n=0}^{\infty} d_n z^n$  into (A.25), we obtain the following four term recurrence relation:

$$\alpha_n d_{n+1} + \beta_n d_n + \gamma_n d_{n-1} + \delta_n d_{n-2} = 0$$
 for  $n \ge 2$ , (A.26)

with

$$\begin{cases}
\alpha_n = -3(n+1)(n+2\delta - 2) \\
\beta_n = 2\sqrt{3}\tilde{\lambda}(n+\delta - 1) \\
\gamma_n = \sqrt{3}(2n+2\delta - 3)\tilde{\lambda} + 3h^2\tilde{\lambda} - 4\tilde{\lambda}^2 \\
\delta_n = 3\left(n - \frac{2}{\sqrt{3}}\tilde{\lambda} + \delta - 2\right)^2
\end{cases}$$
(A.27)

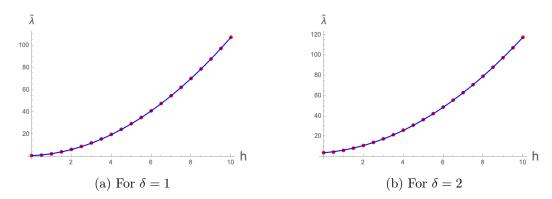
The first four  $d_n$ 's are given by  $\alpha_0 d_1 + \beta_0 d_0 = 0$ ,  $\alpha_1 d_2 + \beta_1 d_1 + \gamma_1 d_0 = 0$ ,  $d_{-1} = 0$  and  $d_{-2} = 0$ . The series  $y(z) = \sum_{n=0}^{\infty} d_n z^n$  is absolutely convergent for |z| < 1. The condition for convergence at |z| = 1 involves parameters of the equation. The convergence of the series  $y(z) = \sum_{n=0}^{\infty} d_n z^n$  can be analyzed by studying asymptotic behaviour of the linear difference equation eq. (A.26) as  $n \to \infty$ . One finds that eq. (A.26) possesses three linearly independent asymptotic solution of the form

$$\begin{cases}
d_1(n) \sim n^{-1} \\
d_2(n) \sim \left(\frac{-1+\sqrt{3}i}{2}\right)^n n^{-1-\frac{2\tilde{\lambda}}{\sqrt{3}}} \\
d_3(n) \sim \left(\frac{-1-\sqrt{3}i}{2}\right)^n n^{-1-\frac{2\tilde{\lambda}}{\sqrt{3}}}
\end{cases}$$
(A.28)

 $d_2(n)$  and  $d_3(n)$  are called minimal solutions to eq. (A.26), and  $d_1(n)$  represents a dominant one [54]. This distinction reflects the property  $\lim_{n\to\infty} d_2(n)/d_1(n) = \lim_{n\to\infty} d_3(n)/d_1(n) = 0$ , because  $\tilde{\lambda} > 0$ . Now we ask when the series converges at the boundary point z = 1. It has been known [55] that we have a convergent solution of y(z) at |z| = 1 if only if the four term recurrence relation eq. (A.26) has a minimal solution. According to Pincherle's Theorem [54],  $(d_n)_{n\in\mathbb{N}}$  is the minimal solution if  $\alpha_0 \neq 0$  and

$$det(M_{N\times N}) = \begin{vmatrix} \beta_0 & \alpha_0 & & & & & \\ \gamma_1 & \beta_1 & \alpha_1 & & & & \\ \delta_2 & \gamma_2 & \beta_2 & \alpha_2 & & & & \\ & \delta_3 & \gamma_3 & \beta_3 & \alpha_3 & & & \\ & \delta_4 & \gamma_4 & \beta_4 & \alpha_4 & & & \\ & & \ddots & \ddots & \ddots & \ddots & \\ & & & \delta_{N-1} & \gamma_{N-1} & \beta_{N-1} & \alpha_{N-1} \\ & & & \delta_N & \gamma_N & \beta_N \end{vmatrix} = 0,$$
 (A.29)

in the limit  $N \to \infty$ . One should remember that  $\alpha_n, \beta_n, \gamma_n, \delta_n$ 's are functions of  $\tilde{\lambda}$  so that eigenvalues are the solution of the above equation. Notice also that eq. (A.29) becomes a polynomial of degree N with respect to  $\tilde{\lambda}$ . To find  $\tilde{\lambda}$  for a given  $\delta$ , we should increase N until roots  $\tilde{\lambda}$  become constant to within the desired precision [53].



**Figure 8.** For numerical  $\lambda$  values with the fitting function in terms of h for  $\delta = 1, 2$  cases.

For computation of roots, we choose N=30. For given value of h, we have numerically solved the eigenvalue  $\tilde{\lambda}$  using the above mentioned procedure. The smallest positive real roots of the  $\lambda$  is corresponding to the ground state of the system. Using our numerical results for the smallest positive real roots of  $\tilde{\lambda}$  and approximate fitting function, we find the  $\lambda$  values in terms of h, which takes in the following form

$$\tilde{\lambda} \approx 0.987h^2 + 0.784h + 1.09 \quad \text{for } \delta = 1$$
 (A.30)

$$\tilde{\lambda} \approx 0.979h^2 + 1.591h + 4.069 \text{ for } \delta = 2.$$
 (A.31)

We have shown the numerical value of  $\tilde{\lambda}$  and the above fitting functions for  $\delta = 1, 2$  in the figure 8.

Substituting the above expression in eq. (4.40) and the definition of the dimensionless parameter h, we finally obtain the critical temperature in terms of charge density in the following form

$$T_c \approx \frac{3}{4\pi} \frac{\sqrt{q\rho}}{\sqrt{1.09 + 0.784 \frac{\alpha_{l1}}{a\sqrt{q\rho}} + 0.987 \frac{\alpha_{l1}^2}{a^2q\rho}}}$$
 for  $\delta = 1$  (A.32)

$$T_c \approx \frac{3}{4\pi} \frac{\sqrt{q\rho}}{\sqrt{1.09 + 0.784 \frac{\alpha_{l1}}{a\sqrt{q\rho}} + 0.987 \frac{\alpha_{l1}^2}{a^2q\rho}}} \qquad \text{for } \delta = 1$$

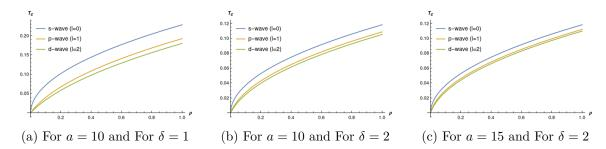
$$T_c \approx \frac{3}{4\pi} \frac{\sqrt{q\rho}}{\sqrt{4.069 + 1.591 \frac{\alpha_{l1}}{a\sqrt{q\rho}} + 0.979 \frac{\alpha_{l1}^2}{a^2q\rho}}} \qquad \text{for } \delta = 2.$$
(A.32)

For s-wave holographic superconductors, the value of  $\alpha_{01} = 0$  since  $\alpha = 0$ . From the above expression, we recover the critical temperature for s-wave holographic model, which are  $T_c = 0.225\sqrt{q\rho}$  and  $T_c = 0.117\sqrt{q\rho}$  for  $\delta = \delta_- = 1$  and  $\delta = \delta_+ = 2$  respectively. We present the critical temperature as function of charge density for l = 0(s-wave), l = 1(p-wave), l = 1(s-wave)2(d-wave) states of the spin-0 field model in figure 9 for q=1. The p-wave and d-wave states are excited states in this model.

Using eq. (4.63) and eq. (A.24), we can now write the matter field solution as

$$\psi(z, u, \theta) = \sqrt{\epsilon} \psi^{(1)}(z, u, \theta) = \sqrt{\epsilon} \Psi^{(1)}(z) \mathcal{R}(u, \theta)$$
  

$$\Rightarrow \psi(z, u, \theta) = \mathcal{C}_s \sqrt{\epsilon} \mathcal{H}(u, \theta) \mathcal{K}(z)$$
(A.34)



**Figure 9.**  $T_c$  plot in term of charge density for different sample sizes a = (10, 15) for l = 0(s-wave), l = 1(p-wave), l = 2(d-wave) states with different  $\delta$  of the scalar field model.

where  $\mathcal{H}(u,\theta) = J_l\left(\frac{\alpha_{l1}}{a}u\right)e^{il\theta}$  and  $\mathcal{K}(z) = \frac{z^{\delta}}{r_h^{\delta}}(1-\tilde{\alpha}z^2)$ . Using the above expression and the gauge/gravity duality, the condensation operator of the boundary theory yields

$$\langle \mathcal{O} \rangle = C_s \mathcal{H}(u, \theta) \sqrt{1 - \frac{T}{T_c}} = C_s J_l \left(\frac{\alpha_{l1}}{a} u\right) e^{il\theta} \sqrt{1 - \frac{T}{T_c}}.$$
 (A.35)

From this expression, we can identify the temperature dependent part of the condensation operator as  $\langle \tilde{\mathcal{O}} \rangle = \mathcal{C}_s \sqrt{1 - \frac{T}{T_c}}$ . To determine the integration constant  $\mathcal{C}_s$  in the above equation, we need to solve the first order gauge field equation (A.21) which reads

$$\partial_z^2 A_t^{(1)}(z, u, \theta) + \frac{\nabla_{(2)}^2 A_t^{(1)}(z, u, \theta)}{r_h^2 g(z)} = 2C_s^2 q^2 J_l^2 \left(\frac{\alpha_{l1}}{a} u\right) \frac{\mathcal{K}^2(z)}{z^2 g(z)} \mathcal{A}_t^{(0)}(z). \tag{A.36}$$

Since the first order gauge field equation is not separable, it is difficult to solve the above equation. Therefore, it is not possible to determine the integration constant  $C_s$  here. Although the amplitude of the gap function in angle dependent scalar field model is not possible to determine, we can write the momentum dependent gap structure part without amplitude which is coming from the different wave states in momentum space in the scalar field model. Using two dimensional Fourier transformation of eq. (A.35), we obtain the gap function for different wave states (using eq. (4.66))

$$\Delta_{k} = \Delta(T)\mathcal{I}(k,\theta) = C_{s}\sqrt{1 - \frac{T}{T_{c}}} \times \begin{cases} 2\pi a^{2} \frac{J_{1}(ka)}{ka} & \text{for } l = 0\\ 2\pi a^{2}(-i)^{l} e^{il\theta} \alpha_{l1} J_{l-1}(\alpha_{l1}) \frac{J_{l}(ka)}{k^{2}a^{2} - \alpha_{l1}^{2}} & \text{otherwise} \end{cases}$$
(A.37)

where the amplitude  $C_s$  is undetermined here. We can compare the gap structure  $\mathcal{I}(k,\theta)$  for excited p-wave state in the scalar field model with ground state in vector field model.

**Open Access.** This article is distributed under the terms of the Creative Commons Attribution License (CC-BY 4.0), which permits any use, distribution and reproduction in any medium, provided the original author(s) and source are credited. SCOAP<sup>3</sup> supports the goals of the International Year of Basic Sciences for Sustainable Development.

#### References

- [1] J.M. Maldacena, The Large N limit of superconformal field theories and supergravity, Int. J. Theor. Phys. 38 (1999) 1113 [hep-th/9711200] [INSPIRE].
- [2] E. Witten, Anti-de Sitter space and holography, Adv. Theor. Math. Phys. 2 (1998) 253
   [hep-th/9802150] [INSPIRE].
- [3] S.S. Gubser, I.R. Klebanov and A.M. Polyakov, *Gauge theory correlators from noncritical string theory*, *Phys. Lett. B* **428** (1998) 105 [hep-th/9802109] [INSPIRE].
- [4] O. Aharony, S.S. Gubser, J.M. Maldacena, H. Ooguri and Y. Oz, *Large N field theories, string theory and gravity*, *Phys. Rept.* **323** (2000) 183 [hep-th/9905111] [INSPIRE].
- [5] S.A. Hartnoll, C.P. Herzog and G.T. Horowitz, Building a Holographic Superconductor, Phys. Rev. Lett. 101 (2008) 031601 [arXiv:0803.3295] [INSPIRE].
- [6] S.S. Gubser, Phase transitions near black hole horizons, Class. Quant. Grav. 22 (2005) 5121
   [hep-th/0505189] [INSPIRE].
- [7] S.S. Gubser, Breaking an Abelian gauge symmetry near a black hole horizon, Phys. Rev. D 78 (2008) 065034 [arXiv:0801.2977] [INSPIRE].
- [8] K.K. Romes, A.N. Pasupathy, A. Pushp, S. Ono, Y. Ando and A. Yazdani, Visualizing pair formation on the atomic scale in the high-Tc superconductor Bi<sub>2</sub>Sr<sub>2</sub>CaCu<sub>2</sub>O<sub>8+d</sub>, Nature 447 (2007) 569.
- [9] A.G. Loeser et al., Excitation Gap in the Normal State of Underdoped Bi<sub>2</sub>Sr<sub>2</sub>CaCu<sub>2</sub>O<sub>8+d</sub>, Science 273 (1996) 325.
- [10] S.X. Li, H.J. Tao, Y. Xuan, B. Zhao and Z.X. Zhao,  $High-T_c$  superconductor  $Bi_2Sr_2CaCu_2O_{8+d}$  tunnel junction with Zn counterelectrode, Appl. Phys. Lett. **76** (2000) 3466.
- [11] C.C. Tsuei and J.R. Kirtley, *Pairing symmetry in cuprate superconductors*, *Rev. Mod. Phys.* **72** (2000) 969 [INSPIRE].
- [12] S.A. Hartnoll, C.P. Herzog and G.T. Horowitz, *Holographic Superconductors*, *JHEP* **12** (2008) 015 [arXiv:0810.1563] [INSPIRE].
- [13] G.T. Horowitz and M.M. Roberts, *Holographic Superconductors with Various Condensates*, *Phys. Rev. D* **78** (2008) 126008 [arXiv:0810.1077] [INSPIRE].
- [14] G.T. Horowitz and M.M. Roberts, Zero Temperature Limit of Holographic Superconductors, JHEP 11 (2009) 015 [arXiv:0908.3677] [INSPIRE].
- [15] S.-J. Sin, S.-S. Xu and Y. Zhou, Holographic Superconductor for a Lifshitz fixed point, Int. J. Mod. Phys. A 26 (2011) 4617 [arXiv:0909.4857] [INSPIRE].
- [16] Q. Pan, J. Jing, B. Wang and S. Chen, Analytical study on holographic superconductors with backreactions, JHEP 06 (2012) 087 [arXiv:1205.3543] [INSPIRE].
- [17] Y. Brihaye and B. Hartmann, Holographic Superconductors in 3+1 dimensions away from the probe limit, Phys. Rev. D 81 (2010) 126008 [arXiv:1003.5130] [INSPIRE].

- [18] G. Siopsis and J. Therrien, Analytic Calculation of Properties of Holographic Superconductors, JHEP **05** (2010) 013 [arXiv:1003.4275] [INSPIRE].
- [19] R. Banerjee, S. Gangopadhyay, D. Roychowdhury and A. Lala, *Holographic s-wave condensate with nonlinear electrodynamics: A nontrivial boundary value problem, Phys. Rev. D* 87 (2013) 104001 [arXiv:1208.5902] [INSPIRE].
- [20] T. Ishii and S.-J. Sin, Impurity effect in a holographic superconductor, JHEP **04** (2013) 128 [arXiv:1211.1798] [INSPIRE].
- [21] D. Ghorai and S. Gangopadhyay, Higher dimensional holographic superconductors in Born-Infeld electrodynamics with back-reaction, Eur. Phys. J. C 76 (2016) 146 [arXiv:1511.02444] [INSPIRE].
- [22] Y.-S. Choun, W. Cai and S.-J. Sin, Heun's equation and analytic structure of the gap in holographic superconductivity, Eur. Phys. J. C 82 (2022) 402 [arXiv:2108.06867] [INSPIRE].
- [23] S.S. Gubser and S.S. Pufu, The Gravity dual of a p-wave superconductor, JHEP 11 (2008) 033 [arXiv:0805.2960] [INSPIRE].
- [24] R.-G. Cai, Z.-Y. Nie and H.-Q. Zhang, Holographic p-wave superconductors from Gauss-Bonnet gravity, Phys. Rev. D 82 (2010) 066007 [arXiv:1007.3321] [INSPIRE].
- [25] M. Ammon, J. Erdmenger, V. Grass, P. Kerner and A. O'Bannon, On Holographic p-wave Superfluids with Back-reaction, Phys. Lett. B 686 (2010) 192 [arXiv:0912.3515] [INSPIRE].
- [26] H.-B. Zeng, W.-M. Sun and H.-S. Zong, Supercurrent in p-wave Holographic Superconductor, Phys. Rev. D 83 (2011) 046010 [arXiv:1010.5039] [INSPIRE].
- [27] S. Gangopadhyay and D. Roychowdhury, Analytic study of properties of holographic p-wave superconductors, JHEP 08 (2012) 104 [arXiv:1207.5605] [INSPIRE].
- [28] R.E. Arias and I.S. Landea, *Backreacting p-wave Superconductors*, *JHEP* **01** (2013) 157 [arXiv:1210.6823] [INSPIRE].
- [29] R.-G. Cai, S. He, L. Li and L.-F. Li, A Holographic Study on Vector Condensate Induced by a Magnetic Field, JHEP 12 (2013) 036 [arXiv:1309.2098] [INSPIRE].
- [30] Z.-Y. Nie, R.-G. Cai, X. Gao and H. Zeng, Competition between the s-wave and p-wave superconductivity phases in a holographic model, JHEP 11 (2013) 087 [arXiv:1309.2204] [INSPIRE].
- [31] R.-G. Cai, L. Li and L.-F. Li, A Holographic P-wave Superconductor Model, JHEP **01** (2014) 032 [arXiv:1309.4877] [INSPIRE].
- [32] P. Chaturvedi and G. Sengupta, p-wave Holographic Superconductors from Born-Infeld Black Holes, JHEP 04 (2015) 001 [arXiv:1501.06998] [INSPIRE].
- [33] D. Wen, H. Yu, Q. Pan, K. Lin and W.-L. Qian, A Maxwell-vector p-wave holographic superconductor in a particular background AdS black hole metric, Nucl. Phys. B 930 (2018) 255 [arXiv:1803.06942] [INSPIRE].
- [34] A. Srivastav, D. Ghorai and S. Gangopadhyay, p-wave holographic superconductors with massive vector condensate in Born-Infeld electrodynamics, Eur. Phys. J. C 80 (2020) 219 [arXiv:1911.08786] [INSPIRE].
- [35] J.-W. Lu, Y.-B. Wu, H.-F. Li, B.-P. Dong, Y. Zheng and H. Liao, *Holographic p-wave superconductors with momentum relaxation*, *Phys. Lett. B* **819** (2021) 136448 [INSPIRE].

- [36] F. Benini, C.P. Herzog, R. Rahman and A. Yarom, Gauge gravity duality for d-wave superconductors: prospects and challenges, JHEP 11 (2010) 137 [arXiv:1007.1981] [INSPIRE].
- [37] J.-W. Chen, Y.-J. Kao, D. Maity, W.-Y. Wen and C.-P. Yeh, Towards A Holographic Model of D-Wave Superconductors, Phys. Rev. D 81 (2010) 106008 [arXiv:1003.2991] [INSPIRE].
- [38] F. Benini, C.P. Herzog and A. Yarom, *Holographic Fermi arcs and a d-wave gap*, *Phys. Lett. B* 701 (2011) 626 [arXiv:1006.0731] [INSPIRE].
- [39] H.-B. Zeng, Z.-Y. Fan and H.-S. Zong, Characteristic length of a Holographic Superconductor with d-wave gap, Phys. Rev. D 82 (2010) 126014 [arXiv:1006.5483] [INSPIRE].
- [40] K.-Y. Kim and M. Taylor, *Holographic d-wave superconductors*, *JHEP* **08** (2013) 112 [arXiv:1304.6729] [INSPIRE].
- [41] L.-F. Li, R.-G. Cai, L. Li and Y.-Q. Wang, Competition between s-wave order and d-wave order in holographic superconductors, JHEP 08 (2014) 164 [arXiv:1405.0382] [INSPIRE].
- [42] H. Guo, F.-W. Shu, J.-H. Chen, H. Li and Z. Yu, A holographic model of d-wave superconductor vortices with Lifshitz scaling, Int. J. Mod. Phys. D 25 (2016) 1650021 [arXiv:1410.7020] [INSPIRE].
- [43] R.G. Cai, L. Li, L.F. Li and R.Q. Yang, Introduction to Holographic Superconductor Models, Sci. China Phys. Mech. Astron. 58 (2015) 1.
- [44] K. Lin, X.-M. Kuang, W.-L. Qian, Q. Pan and A.B. Pavan, Analysis of s-wave, p-wave and d-wave holographic superconductors in Hořava-Lifshitz gravity, Mod. Phys. Lett. A 33 (2018) 1850147 [arXiv:1810.03941] [INSPIRE].
- [45] A. Donini, V. Enguita-Vileta, F. Esser and V. Sanz, Generalising Holographic Superconductors, Adv. High Energy Phys. 2022 (2022) 1785050 [arXiv:2107.11282] [INSPIRE].
- [46] P.W. Anderson and P. Morel, Generalized Bardeen-Cooper-Schrieffer States and the Proposed Low-Temperature Phase of Liquid He<sup>3</sup>, Phys. Rev. 123 (1961) 1911.
- [47] H. Won and K. Maki, Possible f-wave superconductivity in  $Sr_2RuO_4$ , Europhys. Lett. **52** (2000) 427.
- [48] X. Wu et al., Nature of Unconventional Pairing in the Kagome Superconductors  $AV_3Sb_5$  (A = K, Rb, Cs), Phys. Rev. Lett. 127 (2021) 177001.
- [49] S. Ghosh, A. Shekhter, F. Jerzembeck et al, Thermodynamic evidence for a two-component superconducting order parameter in Sr<sub>2</sub>RuO<sub>4</sub>, Nature Phys. 17 (2021) 199.
- [50] D.J. Scalapino, The case for  $d_{x^2-y^2}$  pairing in the cuprate superconductors, Phys. Rept. **250** (1995) 329.
- [51] P. Breitenlohner and D.Z. Freedman, Positive Energy in anti-de Sitter Backgrounds and Gauged Extended Supergravity, Phys. Lett. B 115 (1982) 197 [INSPIRE].
- [52] P. Breitenlohner and D.Z. Freedman, Stability in gauged extended supergravity, Annals Phys. 144 (1982) 249.
- [53] E.W. Leaver, Quasinormal modes of Reissner-Nordstrom black holes, Phys. Rev. D 41 (1990) 2986 [INSPIRE].
- [54] W.B. Jones and W.J. Thron, Continued fractions: Analytic theory and applications, Addison-Wesley Publishing Company (1980).
- [55] A. Ronveaux and F.M. Arscott, Heun's differential equations, Clarendon Press (1995).